



This is My Library

Duxbury Free Library 77 Alden St. Duxbury, MA © 2023 by Jessica Phillips, Children's Librarian




This is the outside of my library.



I can sit in the garden or play at the playground.

This is the inside of my library.

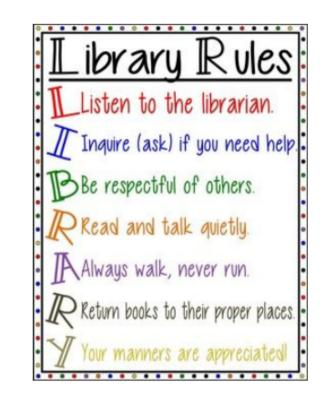


My library has 3 floors and 2 entrances.

These are the times I can visit the library.


Monday 10:00am-8:00pm Tuesday 10:00am-8:00pm Wednesday 10:00am-8:00pm Thursday 10:00am-8:00pm Friday 10:00am-5:00pm Saturday 10:00am-5:00pm Sunday 1:00-5:00pm* (seasonal)

My library has rules.



I have to walk and use my quiet voice in the library. I promise to clean up and be respectful of others.

This is the elevator



These are the stairs.



The elevator can take me to any floor.


I can use the elevator or stairs on my trip to the library.

These are quiet places in the library.




I can study or read quietly here. This area is on the upper level.

These are noisy places in the library.



If I need to find a quiet place, I can always ask the librarian for help. The children's room has noise cancelling headphones. 5

This is the media area.



The media area has DVDs, video games, music, and audiobooks for adults.

This is the adult fiction area.



This area includes mystery, large print, and fiction books for adults.

These are spine labels.



I use my ABCs to find books by looking at the labels on the book's spine in the fiction sections.


These are directional signs.





These signs help me find things in the library.

This is where I can see local art.



The Bumpus Gallery changes regularly. This is on the middle level.

This is the magazine area for adults.



This is a quiet area to read. This is on the middle level.

This is the teen area.



There are many seats in the library.



The teen area is on the upper level. I can play Nintendo Switch, build with Legos, read or just hang out.

There are soft chairs, couches, and desks to use.

This is the adult non fiction area.



Non fiction and biographies are on the upper level. They are organized by numbers on the spine.

This is the label for non fiction books.



The numbers start at 001 and go to

999.

10

This is the children's room.



I can take home books, movies, music and more. Sometimes I play with games, share toys or read at the library. These are some of the things I can take home besides books.



How many things should I take home today?


These are the computers and iPads.





I can look up where things are in the library, work on homework, or play games in the children's room. There are computers on the upper level too.

This is a restroom.



There are restrooms on every floor of the library. Some are single stalled and some have multiple stalls.

This wall has a mural.



How many animals can you find?

This is where I can get a drink.



If I am thirsty, I can get a drink at the water fountain. There are water fountains on all levels of the library. **13**

These are program

spaces.



This is where I can

play.



I can visit with the librarian at special times to read stories, make crafts or other special events.

I can play with the toys at the library. I have to share the toys with others if they ask. If I clean up, I can get a sticker at the desk.

These are my books to take home.

This is one of the help desks.





I promise to be kind to my books because we have to share them with others. If I need help, I can always ask someone at the desk.

15

This is the circulation desk.



I can pick up books on reserve, check out my books or ask for help. There is a sign to tell me where to wait.

This is one of the library staff that can help me.




I will hand my library card to the librarian and they will tell me when I have to bring my books or movies back. **16**

This is a self checkout machine

This is a library barcode.





I can check out items myself or give them to a librarian.

Every library book has a barcode so we can keep track of where it is. I scan it when I use self check out.

This is where I return books when the library is open.



This is located at the circulation desk on the middle level.

This is where I return books when the library is closed.



I make sure everything goes into the slot and down the chute. They are located at both entrances.

I am always welcome at my library.



If you need further accommodations, please contact us. We would love to help you.

77 Alden St. Duxbury, MA 781-934-2721 childrens@duxbury.ocln.org



19